

Ease & Transamerica have connected to make enrollment and changes easy.

Direct Submission for your Transamerica enrollments



Direct Submission

Submit and send required enrollment data to Transamerica directly from Ease.



Educate Employees Through Videos

Support the self-enroll experience with Transamerica's educational videos. Inform Employees of the benefits of the coverage without needing to be face to face with each employee.



Changes Processed Automatically

Once enrollment is sent electronically, changes can be made in Ease. You can review the changes and, once approved, they are sent directly to Transamerica.

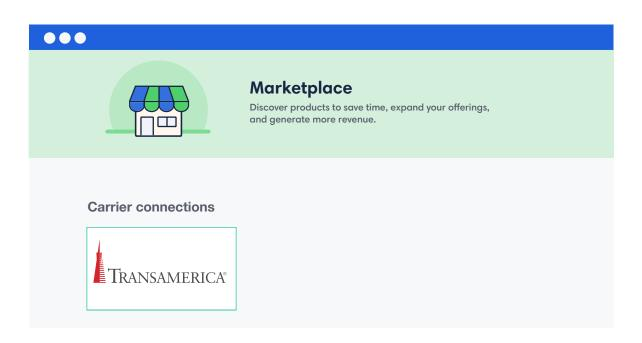
How to activate

Enable


Enable the Ease and Transamerica connection in the Marketplace.

Transamerica EDI submission available for AccidentAdvance, Hospital Select and Critical Events.

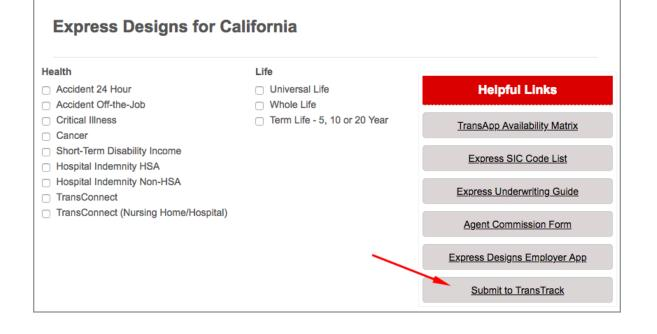




How it works



Submit your sold case through Transamerica's TransTrack



Once your plans are built, enable Transamerica in the

marketplace and walk through the step by step Setup Wizard.

Transame	rica Setup			
✓ 2 Setup		-0-0		
			Next	

Once enrollment is complete, Ease automatically submits all enrollments to Transamerica. You can monitor your submission status as well as any changes in Ease. Once Transamerica approves the file, all adds, changes, and terminations will be sent on a weekly basis.

ECISE × TRANSAMERICA®

2

Add a Transamerica plan for a group just like an Ease Medical plan. You can use Ease's rate library to ensure that you have the right product codes and eligibility rules.

Add Plan or	Library	
LIBRARY	(EaseCentral) Transamerica (CA)	
PLANS	Accident Express II	
	Critical Illness	
	Hospital Confinement (HSA)	
EFFECTIVE DATE	mm/dd/yyyy	
		Add Library

4. You're now ready for Open Enrollment. Have the employees go through and make their elections.

Background
Dependents
 Benefits Medical Long Term Disability Life Vision Voluntary Life Summary Coverage Health 7 Sign Forms